2025/09/02 07:58 1/3 LU08.A04 - DELETE

## LU08.A04 - DELETE

### Requirements

Work type: IndividualTimeframe: 15 Minutes

Means of aid:

- Only teaching materials, no websearch, no use of ai.
- Expected Result: Specific employees are deleted from the table 'employees'

## **Assignments**

After selecting data in assignment A1 and updating it in A2, it is about time to turn to how to delete data from the table.

#### A: Delete of one row

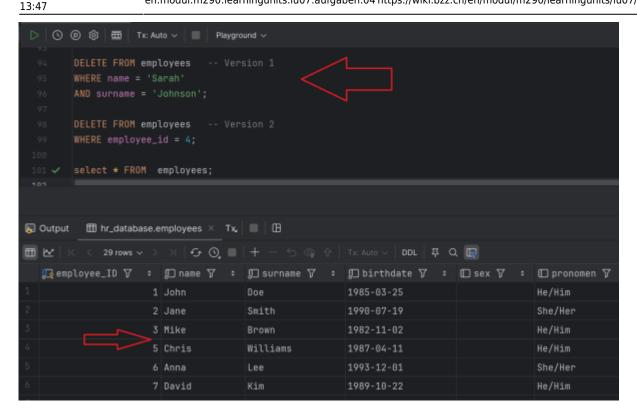
Sarah Johnson has left the company and is therefore to be deleted from the table. Formulate the according DML DELETE statement.

```
DELETE FROM employees
WHERE name = 'Sarah'
AND surname = 'Johnson';
```

Alternatively, the commands is likewise possible with using the employee id.

```
DELETE FROM employees
WHERE employee_id = 4;
```

Last update: 2024/10/17

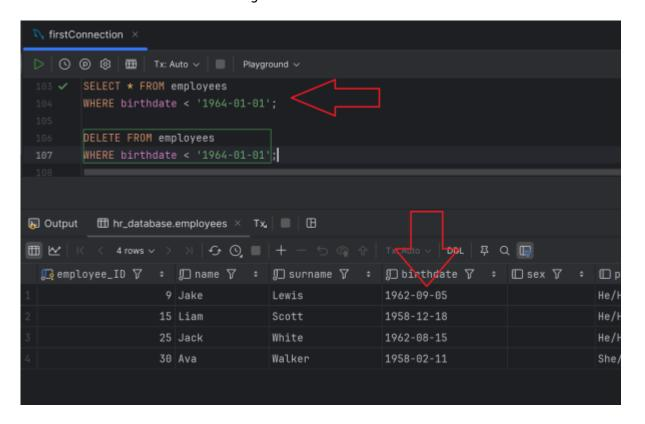


### **B:** Delete of multiple rows

It is common, that we retire when reaching a certain age. Remove all date from individuals who are older than 60 from the employees table.

Hint: Before performing the deletion, make sure that you got the right resultset.

Content of the table before deleting the concerned resultset:

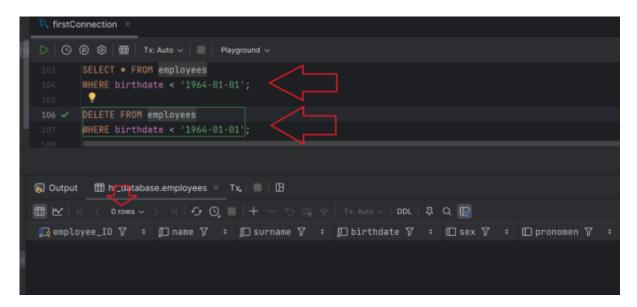


https://wiki.bzz.ch/ Printed on 2025/09/02 07:58

```
SELECT * FROM employees
WHERE birthdate < '1964-01-01';

DELETE FROM employees
WHERE birthdate < '1964-01-01';
```


The result is visible in the next image below:



### **Solution**

Lösung

# **Vocabulary**





From:

https://wiki.bzz.ch/ - BZZ - Modulwiki

Permanent link:

https://wiki.bzz.ch/en/modul/m290/learningunits/lu07/aufgaben/04

Last update: 2024/10/17 13:47

